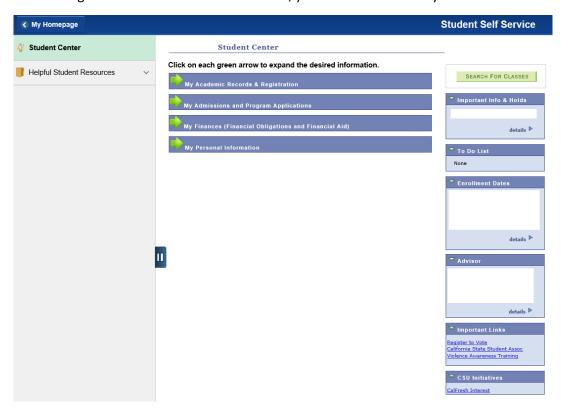
## Please Note: Continuing and Global/Extended Education students are not eligible for the payment plan.

1. Log in to https://my.fresnostate.edu portal and click on the "Student Self Service" icon.

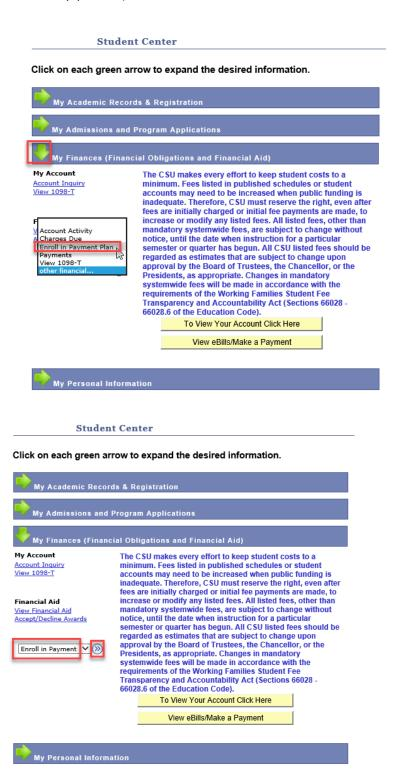


2. After clicking on the "Student Self Service" icon, you will be directed to your "Student Center."



3. Click on the "My Finances" arrow, proceed to "other financial..." drop down menu, select "Enroll in Payment Plan," click on the arrows to the right to go to step 1 of the payment plan.

(Reminder: This is a 4 step process)



4. Enroll - Select the payment plan and click "Next" to continue to step 2.



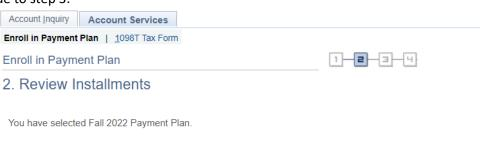
Important: There is a \$33 non-refundable administrative service fee for the use of the payment plan.



Currency used is US Dollar.



5. Review Installments - Review the information and notes at the bottom and click "Next" to continue to step 3.



Eligible Charges 3,184.50

Plan Amount 20,000.00

Number of Installments 3

Installment Schedule			
Due Date	Installment	Administrative Fee	Total Installment
08/08/2022	1,061.50	33.00	1,094.50
09/08/2022	1,061.50		1,061.50
10/09/2022	1,061.50		1,061.50
Total	3,184.50	33.00	3,217.50

Currency used is US Dollar.

Important: The Installment Schedule is based on your current eligible charges of 3,184.50. Changes to your academic load, subsequent fee increases, or new charges may affect the amount of your payments which are not necessarily distributed evenly. It is your responsibility to check your account for any such changes.

Please note: The Student Health Fee, SIRF Fee, Course Fees and any penalty fees are not eligible for the payment plan.

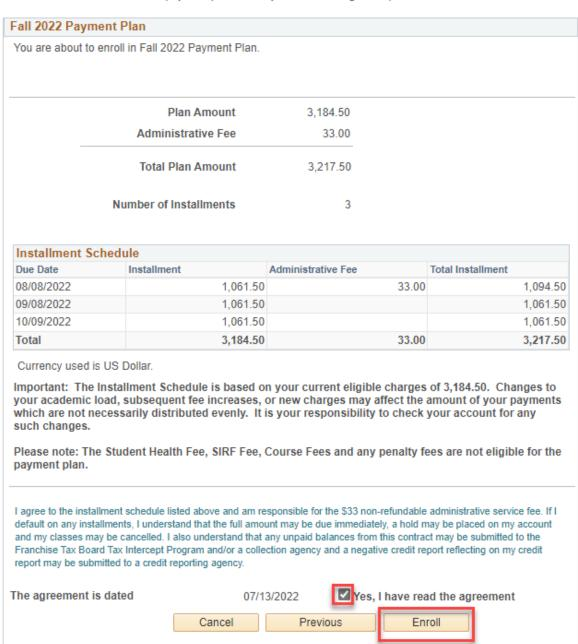


6. Agreement - Review the information, notes and agreement at the bottom. Click the "Yes" box to agree. Then click on "Enroll" to proceed to step 4, the final step.

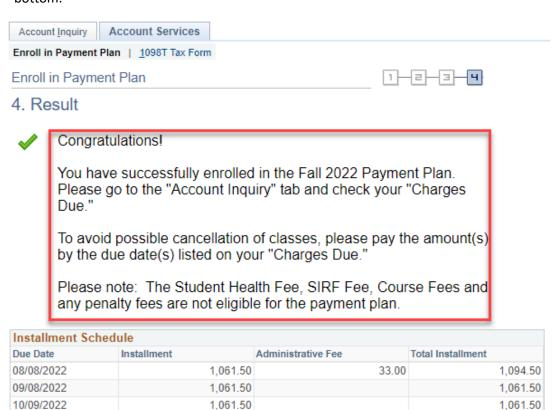


## 3. Agreement

Please examine the terms of the payment plan carefully before enrolling in the plan.



7. Result - You are now enrolled in the payment plan. Then click on "View my Account" at the bottom.



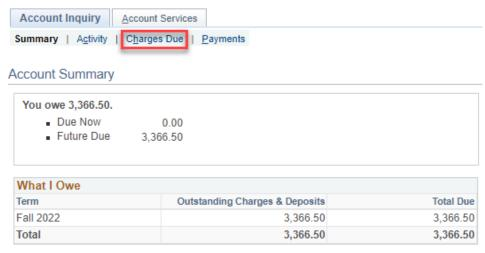
3,184.50

View my Account

3,217.50

33.00

8. Click on "Account Inquiry," then "Charges Due" tab.



Currency used is US Dollar.

View e-Bills/Make a Payment

Total

9. The "Charges Due" tab will display the due date(s) and amount(s). Please pay according to the due date(s) and amount(s) listed on "Charges Due" tab.



1,061.50

1,061.50

[2]

2,305.00

3,366.50

First (1) 1-3 of 3 (1) Last

Currency used is US Dollar.

09/08/2022

10/09/2022