

Online E-Pay (electronic check) Payment Instructions

1. Go to My Fresno State, https://my.fresnostate.edu and "Sign In"



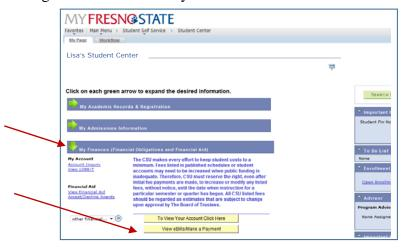
2. Go to "Student Self Service"



3. Select "Student Center"

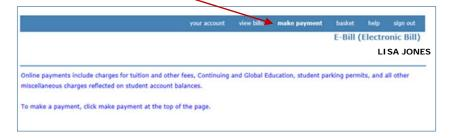


4. Click on green arrow titled "My Finances." Then click "View eBill/Make a Payment"



7/11/16 gt E-Pay.docx 072516

5. Select "Make Payment"



6. Select item(s) to pay:



7. After adding item(s) to your basket select "Checkout"

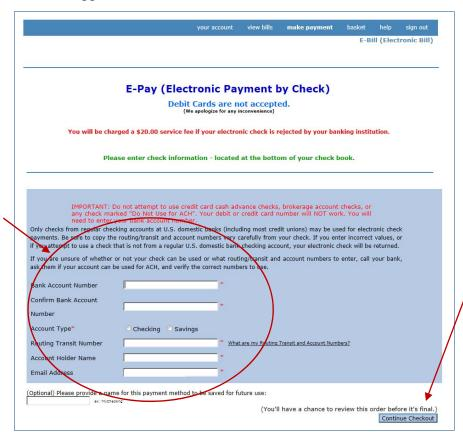


8. Select E-Pay (electronic check) payment method:

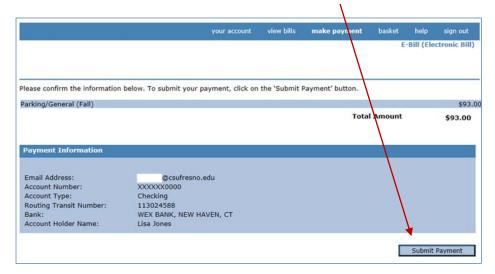


7/11/16 gt E-Pay.docx 072516

9. Enter your BankMobile Vibe account information, you noted earlier, where the red astrick * appears. Then click "Continue to Checkout"



10. Confirm all information is correct, then click "Submit Payment"



11. Once the transaction is complete, look to receive a receipt of payment to your Fresno State email. Then, log in My Fresno State to check your student account and verify payment has posted.

Have questions? Need help? Please call Student Accounts at 559-278-2876

7/11/16 gt E-Pay.docx 072516